



Public report

2019-20

Submitted by

Legal Name: University Of South Australia







Organisation and contact details

Submitting organisation details	Legal name	University Of South Australia
	ABN	37191313308
	ANZSIC	P Education and Training 8102 Higher Education
	Business/trading name/s	
	ASX code (if applicable)	
	Postal address	GPO Box 2471 ADELAIDE SA 5001 AUSTRALIA
	Organisation phone number	83022258
Reporting structure	Number of employees covered by this report	4,250





Workplace profile

Manager

Manager ecoungtional estageries	Departing level to CEO	Employment status		N	o. of employees
Manager occupational categories	Reporting level to CEO	Employment status	F	М	Total employees
		Full-time permanent	0	1	1
		Full-time contract	0	0	0
CEO/Head of Business in Australia	0	Part-time permanent	0	0	0
		Part-time contract	0	0	0
		Casual	0	0	0
		Full-time permanent	5	2	7
		Full-time contract	3	1	4
Key management personnel	-1	Part-time permanent	0	0	0
		Part-time contract	0	0	0
		Casual	0	0	0
	-2	Full-time permanent	14	17	31
		Full-time contract	3	13	16
Other executives/General managers		Part-time permanent	0	0	0
		Part-time contract	0	1	1
		Casual	0	0	0
		Full-time permanent	14	23	37
		Full-time contract	4	9	13
Other managers	-3	Part-time permanent	2	0	2
		Part-time contract	1	1	2
		Casual	0	0	0
Grand total: all managers			46	68	114

Public report | www.wgea.gov.au



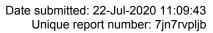


Workplace profile

Non-manager

Non manager appunational actorogrica	Employment status	No. of employees (excluding	graduates and apprentices)	No. of graduates (if applicable)		No. of apprentices (if applicable)		Tatal amenia va aa
Non-manager occupational categories	Employment status	F	M	F	М	F	M	Total employees
	Full-time permanent	440	443	0	0	0	0	883
	Full-time contract	229	247	0	0	0	0	476
Professionals	Part-time permanent	139	18	0	0	0	0	157
	Part-time contract	147	80	0	0	0	0	227
	Casual	546	328	0	0	0	0	874
	Full-time permanent	0	0	0	0	0	0	0
	Full-time contract	0	0	0	0	0	0	0
Technicians and trade	Part-time permanent	0	0	0	0	0	0	0
	Part-time contract	0	0	0	0	0	0	0
	Casual	0	0	0	0	0	0	0
	Full-time permanent	0	0	0	0	0	0	0
	Full-time contract	0	0	0	0	0	0	0
Community and personal service	Part-time permanent	0	0	0	0	0	0	0
	Part-time contract	0	0	0	0	0	0	0
	Casual	0	0	0	0	0	0	0
	Full-time permanent	398	213	0	0	0	0	611
	Full-time contract	137	80	0	0	0	0	217
Clerical and administrative	Part-time permanent	184	12	0	0	0	0	196
	Part-time contract	65	17	0	0	0	0	82
	Casual	267	146	0	0	0	0	413
	Full-time permanent	0	0	0	0	0	0	0
	Full-time contract	0	0	0	0	0	0	0
Sales	Part-time permanent	0	0	0	0	0	0	0
	Part-time contract	0	0	0	0	0	0	0
	Casual	0	0	0	0	0	0	0
	Full-time permanent	0	0	0	0	0	0	0
	Full-time contract	0	0	0	0	0	0	0
Machinery operators and drivers	Part-time permanent	0	0	0	0	0	0	0
	Part-time contract	0	0	0	0	0	0	0
	Casual	0	0	0	0	0	0	0

Public report | www.wgea.gov.au







Non manager equipational estageries	Employment status	No. of employees (excluding graduates and apprentices)		No. of graduates (if applicable)		No. of apprentices (if applicable)		Total ampleyees
Non-manager occupational categories	Employment status	F	M	F	M	F	М	Total employees
	Full-time permanent	0	0	0	0	0	0	0
	Full-time contract	0	0	0	0	0	0	0
Labourers	Part-time permanent	0	0	0	0	0	0	0
	Part-time contract	0	0	0	0	0	0	0
	Casual	0	0	0	0	0	0	0
	Full-time permanent	0	0	0	0	0	0	0
	Full-time contract	0	0	0	0	0	0	0
Others	Part-time permanent	0	0	0	0	0	0	0
	Part-time contract	0	0	0	0	0	0	0
	Casual	0	0	0	0	0	0	0
Grand total: all non-managers		2,552	1,584	0	0	0	0	4,136

Public report | www.wgea.gov.au 5





Reporting questionnaire

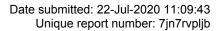
Gender equality indicator 1: Gender composition of workforce

This indicator seeks information about the gender composition of relevant employers in a standardised format, to enable the aggregation of data across and within industries. The aggregated data in your workplace profile assists relevant employers in understanding the characteristics of their workforce, including in relation to occupational segregation, the position of women and men in management within their industry or sector, and patterns of potentially insecure employment.

NB. IMPORTANT:

- References to the Act mean the Workplace Gender Equality Act 2012.
- A formal 'policy' and/or 'formal strategy' in this questionnaire refers to formal policies and/or strategies that are either standalone or contained within another formal policy/formal strategy.
- Data provided in this reporting questionnaire covers the TOTAL reporting period from 1 April 2019 to 31 March 2020. (This differs from the workplace profile data which is taken at a point-in-time during the reporting period).
- · Answers need to reflect ALL organisations covered in this report.
- If you select "NO, Insufficient resources/expertise" to any option, this may cover human or financial resources.
- 1. Do you have formal policies and/or formal strategies in place that SPECIFICALLY SUPPORT GENDER EQUALITY relating to the following?

1.1	Recruitment
	 ✓ Yes (select all applicable answers) ✓ Policy ✓ Strategy ☐ No (you may specify why no formal policy or formal strategy is in place) ☐ Currently under development, please enter date this is due to be completed ☐ Insufficient resources/expertise ☐ Not a priority
1.2	Retention
	 ✓ Yes (select all applicable answers) ☐ Policy ☑ Strategy ☐ No (you may specify why no formal policy or formal strategy is in place) ☐ Currently under development, please enter date this is due to be completed ☐ Insufficient resources/expertise ☐ Not a priority
1.3	Performance management processes
	 ✓ Yes (select all applicable answers) ✓ Policy ✓ Strategy ☐ No (you may specify why no formal policy or formal strategy is in place) ☐ Currently under development, please enter date this is due to be completed ☐ Insufficient resources/expertise ☐ Not a priority





1.4

Promotions



	 ✓ Yes (select all applicable answers) ✓ Policy ✓ Strategy ✓ No (you may specify why no formal policy or formal strategy is in place) ✓ Currently under development, please enter date this is due to be completed ✓ Insufficient resources/expertise ✓ Not a priority
1.5	Talent identification/identification of high potentials
	 Yes (select all applicable answers) □ Policy □ Strategy □ No (you may specify why no formal policy or formal strategy is in place) □ Currently under development, please enter date this is due to be completed □ Insufficient resources/expertise □ Not a priority
1.6	Succession planning
	 Yes (select all applicable answers) □ Policy ☑ Strategy □ No (you may specify why no formal policy or formal strategy is in place) □ Currently under development, please enter date this is due to be completed □ Insufficient resources/expertise □ Not a priority
1.7	Training and development
	 Yes (select all applicable answers) □ Policy ☑ Strategy □ No (you may specify why no formal policy or formal strategy is in place) □ Currently under development, please enter date this is due to be completed □ Insufficient resources/expertise □ Not a priority
1.8	Key performance indicators for managers relating to gender equality
	 Yes (select all applicable answers) □ Policy □ Strategy □ No (you may specify why no formal policy or formal strategy is in place) □ Currently under development, please enter date this is due to be completed □ Insufficient resources/expertise □ Not a priority
1.9	Gender equality overall
	 ✓ Yes (select all applicable answers) ✓ Policy ✓ Strategy ✓ No (you may specify why no formal policy or formal strategy is in place) ✓ Currently under development, please enter date this is due to be completed ✓ Insufficient resources/expertise ✓ Not a priority





1.10 How many employees were promoted during the reporting period against each category below?
IMPORTANT: Because promotions are included in the number of appointments in Q1.11, the number of promotions should never exceed appointments.

	Mana	Managers		nagers
	Female	Male	Female	Male
Permanent/ongoing full-time employees	1	0	58	38
Permanent/ongoing part-time employees	0	0	13	0
Fixed-term contract full-time employees	3	2	35	19
Fixed-term contract part-time employees	0	0	9	2
Casual employees	0	0	0	0

1.11 How many appointments in total were made to manager and non-manager roles (based on WGEA-defined managers/non-managers) during the reporting period (add the number of external appointments and internal promotions together)?

	Female	Male
Number of appointments made to MANAGER roles (including promotions)	14	20
Number of appointments made to NON-MANAGER roles (including promotions)	722	418

1.12 How many employees resigned during the reporting period against each category below?

	Mana	Managers		nagers
	Female	Male	Female	Male
Permanent/ongoing full-time employees	0	0	50	33
Permanent/ongoing part-time employees	0	0	21	2
Fixed-term contract full-time employees	3	5	46	28
Fixed-term contract part-time employees	0	0	21	5
Casual employees	0	0	0	0


1.13 If your organisation would like to provide additional information relating to gender equality indicator 1, please do so below.

The University is committed to employment practices that help prevent and eliminate discrimination on the basis of race, colour, sex, sexual preference, age, physical or mental disability, marital status, family responsibilities, pregnancy, religion, political opinion, trade union membership and activity, national extraction or social origin.

During this reporting period, UniSA undertook an academic organisation transformation process. In the planning of this change process, and as a commitment in our Athena SWAN Action Plan, the University committed to embedding gender equity as a design principle and reported on the outcomes of this to the Provost and Sponsoring group near the end of the process.

Gender equality indicator 2: Gender composition of governing bodies

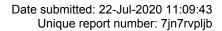
Gender composition of governing bodies is an indicator of gender equality at the highest level of organisational leadership and decision-making. This gender equality indicator seeks information on the representation of women and men on governing bodies. The term "governing body" in relation to a relevant employer is broad and depends on the nature of your organisation. It can mean the board of directors, trustees, committee of management, council or other governing authority of the employer.







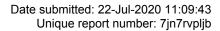
	of directors, trustees, committee of	vill have a governing body. In the Act, management, council or other goverr body for your Australian entity, even i	ing authority of the employer				
2.1	Please answer the following question	ons relating to each governing body o	covered in this report.				
	Note: If this report covers more that organisation before proceeding to	n one organisation, the questions bel question 2.2.	ow will be repeated for each				
		edy is the same as your parent entity's rical details of your parent entity's go					
2.1a.1	Organisation name?						
	University of South Australia - Council						
2.15.1	Chair at your last meeting)?	Female	Male 0				
2.1c.1	How many other members are on this governing body (excluding the Chair/s)?						
	Number	Female 7	Male 7				
2.1a. 1	☐ Yes ☐ No (you may specify why a target I ☐ Governing body/board has ☐ Currently under developme ☐ Insufficient resources/expe	gender balance (e.g. 40% women/40% ent, please enter date this is due to be co	men/20% either) mpleted				
	Are you reporting on any other orga	anisations in this report?					
2.1g.1	☐ Yes ⊠ No	·					
2.1g.1 2.2		icy and/or formal selection strategy fo	r governing body members f				







	2.3	Does your organisation operate as a partnership structure (i.e. select NO if your organisation is an "incorporated" entity - Pty Ltd, Ltd or Inc; or an "unincorporated" entity)?
		☐ Yes ☑ No
	2.5	If your organisation would like to provide additional information relating to gender equality indicator 2, please do so below.
		UniSA's strong commitment is contained in the University's governing Act: 'University of South Australia Act 1990'. The Act states that "where a person is appointed to the Council, the appointing authority must recognize that the Council is, as far as practical, to be constituted of equal numbers of men and women".
Gen	ıder	equality indicator 3: Equal remuneration between women and men
	remune r equalit	ration between women and men is a key component of improving women's economic security and progressing y.
3.	Do yo	u have a formal policy and/or formal strategy on remuneration generally?
	⊠ Yes	s (select all applicable answers) ☑ Policy ☑ Strategy
	□ No	(you may specify why no formal policy or formal strategy is in place) Currently under development, please enter date this is due to be completed Insufficient resources/expertise Salaries set by awards/industrial or workplace agreements
		□ Non-award employees paid market rate □ Not a priority □ Other (provide details):
	3.1	Are specific gender pay equity objectives included in your formal policy and/or formal strategy?
		 ✓ Yes (provide details in question 3.2 below) ☐ No (you may specify why pay equity objectives are not included in your formal policy or formal strategy) ☐ Currently under development, please enter date this is due to be completed ☐ Salaries set by awards/industrial or workplace agreements ☐ Insufficient resources/expertise ☐ Non-award employees paid market rate ☐ Not a priority ☐ Other (provide details):
	3.2	Does your formal policy and/or formal strategy include any of the following gender pay equity objectives (select all applicable answers)?
		 ☑ To achieve gender pay equity ☑ To ensure no gender bias occurs at any point in the remuneration review process (for example at commencement, at annual salary reviews, out-of-cycle pay reviews, and performance pay reviews) ☑ To be transparent about pay scales and/or salary bands ☐ To ensure managers are held accountable for pay equity outcomes ☑ To implement and/or maintain a transparent and rigorous performance assessment process ☐ Other (provide details):
4.		ou analysed your payroll to determine if there are any remuneration gaps between women and men (i.e. cted a gender pay gap analysis)?
	⊠ Yes	s - the most recent gender remuneration gap analysis was undertaken:







room fo qualific	
4.01	You may provide details below on the type of gender remuneration gap analysis that has been undertaken (for example like-for-like and/or organisation-wide). At UniSA, we do a multi-faceted analysis of our pay equity gap that looks at: 'like for like' (ie Heads of school or Directors of administrative units and/or STEM vs non-STEM areas) 'level by level' as we have very specific levels across our main two staff clusters (professional staff and academic staff) across each individual level in each cluster (ie 5 in academic stream and 7 across professional stream plus management groupings) 'all professional and all academic' – we check the gap across the entirety of each cluster 'organisation as a whole' – we check what the pay equity gap is across the entire organisation.
4.1	Did you take any actions as a result of your gender remuneration gap analysis? Yes - indicate what actions were taken (select all applicable answers) Created a pay equity strategy or action plan Identified cause/s of the gaps Reviewed remuneration decision-making processes Analysed commencement salaries by gender to ensure there are no pay gaps Analysed performance ratings to ensure there is no gender bias (including unconscious bias) Analysed performance pay to ensure there is no gender bias (including unconscious bias) Trained people-managers in addressing gender bias (including unconscious bias) Set targets to reduce any organisation-wide gaps Reported pay equity metrics (including gender pay gaps) to the governing body Reported pay equity metrics (including gender pay gaps) to the executive Reported pay equity metrics (including gender pay gaps) to all employees Reported pay equity metrics (including gender pay gaps) to all employees Reported pay equity metrics (including gender pay gaps) to all employees Conducted a gender-based job evaluation process Implemented other changes (provide details): No (you may specify why no actions were taken resulting from your remuneration gap analysis) No unexplainable or unjustifiable gaps identified Currently under development, please enter date this is due to be completed Insufficient resources/expertise Salaries set by awards/industrial or workplace agreements Non-award employees are paid market rate Unable to address cause/s of gaps (provide details why): Not a priority Other (provide details):
4.2	If your organisation would like to provide additional information relating to gender equality indicator 3, please do so below: UniSA specifically considered gender impact on pay when introducing a new academic organisational structure. Gender equity was deliberately assessed in determining remuneration.






Gender equality indicator 4: Flexible working and support for employees with family and caring responsibilities

This indicator will enable the collection and use of information from relevant employers about the availability and utility of employment terms, conditions and practices relating to flexible working arrangements for employees and to working arrangements supporting employees with family or caring responsibilities. One aim of this indicator is to improve the capacity of women and men to combine paid work and family or caring responsibilities through such arrangements. The achievement of this goal is fundamental to gender equality and to maximising Australia's skilled workforce.

5.		IMARY CARER" is the member of a couple or a single carer, REGARDLESS OF GENDER, identified as having responsibility for the day-to-day care of a child.
		u provide EMPLOYER FUNDED paid parental leave for PRIMARY CARERS that is available for women AND n addition to any government funded parental leave scheme for primary carers?
	time or No, paid pa	S. (Please indicate how employer funded paid parental leave is provided to the primary carer): By paying the gap between the employee's salary and the government's paid parental leave scheme By paying the employee's full salary (in addition to the government's paid scheme), regardless of the period of ver which it is paid. For example, full pay for 12 weeks or half pay for 24 weeks As a lump sum payment (paid pre- or post- parental leave, or a combination) we offer paid parental leave for primary carers that is available to women ONLY (e.g. maternity leave). (Please e how employer funded paid parental leave is provided to women ONLY): By paying the gap between the employee's salary and the government's paid parental leave scheme By paying the employee's full salary (in addition to the government's paid scheme), regardless of the period of ver which it is paid. For example, full pay for 12 weeks or half pay for 24 weeks As a lump sum payment (paid pre- or post- parental leave, or a combination) we offer paid parental leave for primary carers that is available to men ONLY. (Please indicate how employer funded arental leave is provided to men ONLY): By paying the gap between the employee's salary and the government's paid parental leave scheme By paying the employee's full salary (in addition to the government's paid parental leave scheme By paying the employee's full salary (in addition to the government's paid scheme), regardless of the period of ver which it is paid. For example, full pay for 12 weeks or half pay for 24 weeks As a lump sum payment (paid pre- or post- parental leave, or a combination) Currently under development, please enter date this is due to be completed Insufficient resources/expertise Government scheme is sufficient Not a priority Other (provide details):
	5.1.1	How many weeks of EMPLOYER FUNDED paid parental leave is provided for PRIMARY CARERS that is available for WOMEN ONLY (e.g. maternity leave)? If different amounts of leave are provided (e.g. based on length of service) enter the MINIMUM number of weeks provided to eligible employees:
		22
5a.	carers	organisation would like to provide additional information on your paid parental leave for primary e.g. eligibility period, where applicable the maximum number of weeks provided, and other pements you may have in place, please do so below.
		d paid parental leave is available where both partners are employed by the University and adoption s available for both Men and Women.
		with less than 12 months continuous service can access 1.5 weeks of pay at 100% of the staff member's my weekly rate of pay for each completed month of service.
	5.2.1	What proportion of your total workforce has access to employer funded paid parental leave for PRIMARY CARERS that is available for WOMEN ONLY? In your calculation, you MUST INCLUDE CASUALS when working out the proportion.
		□ <10% □







		☐ 10-20% ☐ 21-30% ☐ 31-40% ☑ 41-50% ☐ 51-60% ☐ 61-70% ☐ 71-80% ☐ 91-99% ☐ 100%
	5.3	Please indicate whether your employer funded paid parental leave for primary carers covers: Adoption Surrogacy
6.	prima	CONDARY CARER" is a member of a couple or a single carer, REGARDLESS OF GENDER, who is not the ry carer.
	wome ⊠ Yes □ No, □ No,	u provide EMPLOYER FUNDED paid parental leave for SECONDARY CARERS that is available for men and n, in addition to any government funded parental leave scheme for secondary carers? s, we offer paid parental leave for SECONDARY CARERS that is available to men ONLY (e.g. paternity leave), we offer paid parental leave for SECONDARY CARERS that is available to women ONLY (you may specify why employer funded paid parental leave for secondary carers is not paid) Currently under development, please enter date this is due to be completed Insufficient resources/expertise Government scheme is sufficient Not a priority Other (provide details):
	6.1	How many days of EMPLOYER FUNDED parental leave is provided for SECONDARY CARERS? If different amounts of leave are provided (e.g. based on length of service) enter the MINIMUM number of days provided to eligible employees:
6a.		r organisation would like to provide additional information on your paid parental leave for SECONDARY RS e.g. eligibility period, other arrangements you may have in place etc, please do so below.
	6.2	What proportion of your total workforce has access to employer funded paid parental leave for SECONDARY CARERS? In your calculation, you MUST INCLUDE CASUALS when working out the proportion. <10%

Please indicate whether your employer funded paid parental leave for secondary carers covers:

6.3





\boxtimes	Adoption
\boxtimes	Surrogacy
\boxtimes	Stillbirth

7. How many MANAGERS have taken parental leave during the reporting period (paid and/or unpaid)? Include employees still on parental leave, regardless of when it commenced.

	Primary carer's leave		Secondary carer's leave	
	Female	Male	Female	Male
Managers	0	0	0	2

7.1 How many NON-MANAGERS have taken parental leave during the reporting period (paid and/or unpaid)? Include employees still on parental leave, regardless of when it commenced.

	Primary carer's leave		Secondary carer's leave	
	Female	Male	Female	Male
Non-managers	131	0	0	39

- 8. How many MANAGERS, during the reporting period, ceased employment before returning to work from parental leave, regardless of when the leave commenced?
 - Include those where parental leave was taken continuously with any other leave type. For example, where annual leave or any other paid or unpaid leave is also taken at that time.
 - 'Ceased employment' means anyone who has exited the organisation for whatever reason, including resignations, redundancies and dismissals.

	Female	Male
Managers	0	0

- 8.1 How many NON-MANAGERS, during the reporting period, ceased employment before returning to work from parental leave, regardless of when the leave commenced?
 - Include those where parental leave was taken continuously with any other leave type. For example,
 where annual leave or any other paid or unpaid leave is also taken at that time.
 - 'Ceased employment' means anyone who has exited the organisation for whatever reason, including resignations, redundancies and dismissals.

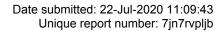
	Female	Male
Non-managers	12	1

9.	o you have a formal policy and/or formal strategy on flexible working arrangements?

☑ Yes (select all applicable answers)
Policy
☐ Strategy
No (you may specify why no formal policy or formal strategy is in place)
☐ Currently under development, please enter date this is due to be completed
☐ Insufficient resources/expertise
☐ Don't offer flexible arrangements
☐ Not a priority
☐ Other (provide details):

10. Do you have a formal policy and/or formal strategy to support employees with family or caring responsibilities?

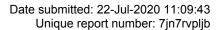
Yes (select all	annlicable	answers)
	applicable	answers
□ Policy		







		Strategy
	∐ No	(you may specify why no formal policy or formal strategy is in place)
		Currently under development, please enter date this is due to be completed
		☐ Insufficient resources/expertise ☐ Included in award/industrial or workplace agreement
		☐ Not a priority
		Other (provide details):
		Carlor (provide detaile).
11.		ou offer any other support mechanisms, other than leave, for employees with family or caring responsibilities mployer-subsidised childcare, breastfeeding facilities)?
	⊠ Ye	
		(you may specify why non-leave based measures are not in place)
		☐ Currently under development, please enter date this is due to be completed
		☐ Insufficient resources/expertise
		□ Not a priority
		Other (provide details):
	11.1	Please select what support mechanisms are in place and if they are available at all worksites.
		Where only one worksite exists, for example a head-office, select "Available at all worksites".
		☐ Employer subsidised childcare
		Available at some worksites only
		Available at all worksites
		☐ On-site childcare
		☐ Available at all worksites ☐ Breastfeeding facilities
		☐ Available at some worksites only
		⊠ Available at all worksites
		☐ Childcare referral services
		Available at some worksites only
		☐ Available at all worksites
		Internal support networks for parents
		☐ Available at some worksites only ☐ Available at all worksites
		Return to work bonus (only select this option if the return to work bonus is NOT the balance of paid parental leave
		when an employee returns from leave)
		Available at some worksites only
		☐ Information packs to support new parents and/or those with elder care responsibilities
		Available at some worksites only
		☐ Available at all worksites ☑ Referral services to support employees with family and/or caring responsibilities
		Available at some worksites only
		⊠ Available at all worksites
		☐ Targeted communication mechanisms, for example intranet/ forums
		Available at some worksites only
		Available at all worksites
		Support in securing school holiday care
		☐ Available at some worksites only
		☐ Available at all worksites ☐ Coaching for employees on returning to work from parental leave
		Available at some worksites only
		☐ Available at all worksites
		☐ Parenting workshops targeting mothers
		Available at some worksites only
		Available at all worksites
		Parenting workshops targeting fathers
		 ☐ Available at some worksites only ☐ Available at all worksites
		☐ None of the above, please complete question 11.2 below







12.	Do you have a formal policy and/or formal strategy to support employees who are experiencing family or domestic violence?
	 Yes (select all applicable answers) ☑ Policy ☐ Strategy ☐ No (you may specify why no formal policy or formal strategy is in place) ☐ Currently under development, please enter date this is due to be completed
	 ☐ Insufficient resources/expertise ☐ Included in award/industrial or workplace agreements ☐ Not aware of the need ☐ Not a priority ☐ Other (please provide details):
13.	Other than a formal policy and/or formal strategy, do you have any support mechanisms in place to support employees who are experiencing family or domestic violence?
	 ☑ Yes (select all applicable answers) ☑ Employee assistance program (including access to a psychologist, chaplain or counsellor) ☑ Training of key personnel ☑ A domestic violence clause is in an enterprise agreement or workplace agreement ☑ Workplace safety planning ☑ Access to paid domestic violence leave (contained in an enterprise/workplace agreement) ☑ Access to unpaid domestic violence leave (not contained in an enterprise/workplace agreement) ☑ Access to unpaid leave ☑ Confidentiality of matters disclosed ☑ Referral of employees to appropriate domestic violence support services for expert advice ☑ Protection from any adverse action or discrimination based on the disclosure of domestic violence ☑ Flexible working arrangements ☑ Provision of financial support (e.g. advance bonus payment or advanced pay) ☑ Offer change of office location ☑ Emergency accommodation assistance ☑ Access to medical services (e.g. doctor or nurse) ☑ Other (provide details): ☑ UniSA operates a number of clinics that are open to staff and to the general public, providing professional and cost-effective services (in some cases free) in the areas of health, midwifery, law and psychology: for example a legal advice clinic. http://www.unisa.edu.au/Campus-Facilities/community-clinics/ ☐ No (you may specify why no other support mechanisms are in place) ☐ Currently under development, please enter date this is due to be completed ☐ Insufficient resources/expertise ☐ Not a priority ☐ Other (provide details):
14.	Where any of the following options are available in your workplace, are those option/s available to both women AND men? I flexible hours of work compressed working weeks time-in-lieu telecommuting part-time work job sharing carer's leave purchased leave unpaid leave. Options may be offered both formally and/or informally. For example, if time-in-lieu is available to women formally but to men informally, you would select NO. Yes, the option/s in place are available to both women and men. No, some/all options are not available to both women AND men.

14.1 Which options from the list below are available? Please tick the related checkboxes.





Unticked checkboxes mean this option is NOT available to your employees.

	Managers		Non-managers	
	Formal	Informal	Formal	Informal
Flexible hours of work	\boxtimes	\boxtimes	\boxtimes	\boxtimes
Compressed working weeks		\boxtimes		\boxtimes
Time-in-lieu		\boxtimes	\boxtimes	
Telecommuting		\boxtimes	\boxtimes	\boxtimes
Part-time work	\boxtimes		\boxtimes	
Job sharing			\boxtimes	
Carer's leave	\boxtimes		\boxtimes	
Purchased leave	\boxtimes		\boxtimes	
Unpaid leave			\boxtimes	

14.3 You may specify why any of the above options are NOT available to your em	ployees.
--	----------

☐ Currently under development, please enter date this is due to be completed
☐ Insufficient resources/expertise
☐ Not a priority
Other (provide details):

14.4 If your organisation would like to provide additional information relating to gender equality indicator 4, please do so below:

UniSA has been committed to flexible working arrangements for our people since the University was established in 1991. The provisions have been enshrined in our enterprise agreement since our first agreement in 2000.

Other relevant employment terms and conditions enshrined in our agreement include:


- pre-natal leave
- post-natal leave (breastfeeding / lactation breaks)
- phased in return to work after maternity or adoption leave
- child rearing leave
- foster parent leave
- pre-adoption leave
- adoption leave
- carers leave
- · cultural leave
- family responsibility leave (which includes a very broad definition of 'family' in recognition of the wide responsibilities staff have to others).

A key commitment in our Action Plan is to ensure conditions of employment support staff career and family aspirations. This includes a review of flexible work practice arrangements to determine if there is a gap between the supportive flexible work policy and daily practice in order to ensure all staff get access to these arrangements.

In planning and responding to the COVID-19 pandemic, UniSA was careful to provide support for individual arrangements/preferences to remain on campus in order to support staff where working from home may not have been a safe place.

Gender equality indicator 5: Consultation with employees on issues concerning gender equality in the workplace

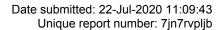
This gender equality indicator seeks information on what consultation occurs between employers and employees on issues concerning gender equality in the workplace.







15. Have you consulted with employees on issues concerning gender equality in your workplace		you consulted with employees on issues concerning gender equality in your workplace?
	⊠ Ye □ No	(you may specify why you have not consulted with employees on gender equality) Not needed (provide details why): Insufficient resources/expertise Not a priority Other (provide details):
	15.1	How did you consult with employees on issues concerning gender equality in your workplace?
		 Survey Consultative committee or group Focus groups Exit interviews Performance discussions Other (provide details):
	15.2	Who did you consult?
		 All staff Women only Men only Human resources managers Management Employee representative group(s) Diversity committee or equivalent Women and men who have resigned while on parental leave Other (provide details):
	15.3	If your organisation would like to provide additional information relating to gender equality indicator 5, please do so below.
		Our Vice Chancellor and our Deputy Vice Chancellor: Research and Innovation (DVC: R&I) post regular blogs on a range of subjects to connect with UniSA staff and to enable a sharing of ideas and a one-team ethos. These blogs encourage staff to post their own comments and to attend other forums where questions can be asked and contributions to UniSA's future can be made.
		SAGE Athena Swan In 2019 UniSA submitted and was awarded the Athena SWAN Bronze Award. This process included an extensive consultation process during the application process, on submission of the application and is ongoing as we work through our Bronze Application Plan.
Geı	nder	equality indicator 6: Sex-based harassment and discrimination
partici	ipation.	on of sex-based harassment and discrimination (SBH) has been identified as important in improving workplace Set by the Minister, this gender equality indicator seeks information on the existence of a SBH policy and/or strategy raining of managers on SBH is in place.
16.	Do yo	u have a formal policy and/or formal strategy on sex-based harassment and discrimination prevention?
	⊠ Ye	s (select all applicable answers)
	□ No	 Strategy (you may specify why no formal policy or formal strategy is in place) □ Currently under development, please enter date this is due to be completed





17.



	☐ Insufficient resources/expertise ☐ Included in award/industrial or workplace agreement ☐ Not a priority ☐ Other (provide details):
16.1	Do you include a grievance process in any sex-based harassment and discrimination prevention formal policy and/or formal strategy?
	Yes No (you may specify why a grievance process is not included) Currently under development, please enter date this is due to be completed Insufficient resources/expertise Not a priority Other (provide details):
Do yo	u provide training for all managers on sex-based harassment and discrimination prevention?
	s - please indicate how often this training is provided: At induction At least annually Every one-to-two years Every three years or more Varies across business units Other (provide details): (you may specify why this training is not provided) Currently under development, please enter date this is due to be completed Insufficient resources/expertise Not a priority Other (provide details):
17.1	If your organisation would like to provide additional information relating to gender equality indicator 6, please do so below:
	UniSA is committed to RESPECT. NOW. ALWAYS. During this reporting period, a Sexual Assault Sexual Harassment (SASH) Steering Group was created providing a forum for coordinating student and staff-related strategies, guiding process improvements and responding to new developments emerging from across the Higher Education sector as part of the SASH Action Plan.
	A Training Plan was developed with a range of training delivered to UniSA students, UniSA staff and third-party providers. This includes training for staff identified as First Responders and most likely to receive disclosures of sexual assault and sexual harassment. The University's commitment to providing an environment free from sexual assault and sexual harassment was also included in corporate induction for staff

Other

behaviour and culture.

18. If your organisation has introduced any outstanding initiatives that have resulted in improved gender equality in your workplace, please tell us about them.

and the Respect Guide issued to all new joiners detailing the University's expectations with respect to

(As with all questions in this questionnaire, information you provide here will appear in your public report.)

As Australia's University of Enterprise, UniSA is deeply committed to developing a workforce that is diverse and in which talented people thrive. We continually seek ideas from other organisations that we can build on to attract, develop and promote highly motivated and creative people who together foster a culture of enterprise. To create the momentum and drive the change we have chosen to actively participate in Athena SWAN initiative with the Enterprise 25 ambition to become accredited as an Athena Swan Gold site.

In 2019, UniSA was awarded the Athena SWAN Bronze Award, the highest award currently in Australia, we continue to implement our Bronze Accreditation Action Plan to support our E25 commitment to a culturally and physically safe environment.





Gender composition proportions in your workplace

Important notes:

- 1. Proportions are based on the data contained in your workplace profile and reporting questionnaire.
- Some proportion calculations will not display until you press **Submit** at step 6 on the reporting page in the portal. When your CEO signs off the report prior to it being submitted, it is on the basis that the proportions will only reflect the data contained in the report.
- 3. If any changes are made to your report after it has been submitted, the proportions calculations will be refreshed and reflect the changes after you have pressed **Re-submit** at step 6 on the reporting page.

Based upon your workplace profile and reporting questionnaire responses:

Gender composition of workforce

1. the gender composition of your workforce overall is 61.1% females and 38.9% males.

Promotions

- 2. 66.1% of employees awarded promotions were women and 33.9% were men
 - i. 66.7% of all manager promotions were awarded to women
 - ii. 66.1% of all non-manager promotions were awarded to women.
- 3. 15.7% of your workforce was part-time and 13.3% of promotions were awarded to part-time employees.

Resignations

- 4. 65.9% of employees who resigned were women and 34.1% were men
 - i. 37.5% of all managers who resigned were women
 - ii. 67.0% of all non-managers who resigned were women.
- 5. 15.7% of your workforce was part-time and 22.9% of resignations were part-time employees.

Employees who ceased employment before returning to work from parental leave

- i. 9.2% of all women who utilised parental leave ceased employment before returning to work
- ii. 2.4% of all men who utilised parental leave ceased employment before returning to work
- iii. N/A managers who utilised parental leave and ceased employment before returning to work were women
- iv. 92.3% of all non-managers who utilised parental leave and ceased employment before returning to work were women.

Notification and access

List of employee organisations:				
NATIONAL TERTIARY EDUCATION INDUSTRY UNION COMMUNITY AND PUBLIC SECTOR UNION-STATE PU				
CEO sign off confirmation				
Name of CEO or equivalent:	Confirmation CEO has signed the report:			
Professor David Lloyd				
CEO signature:	Date:			